

Search in My Channels

Last Modified on 01/29/2025 10:22 am IST

283 This article is designated for all users.

About

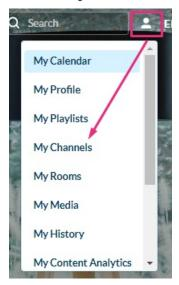
The My Channels page in Kaltura's video portal offers robust search and filtering tools, making it easy to locate specific channels or groups of channels based on your preferences.



To learn more about channels in the Kaltura's Video Portal, visit our article Understanding Channels.

Access My Channels

Select My Channels from the user drop-down menu .

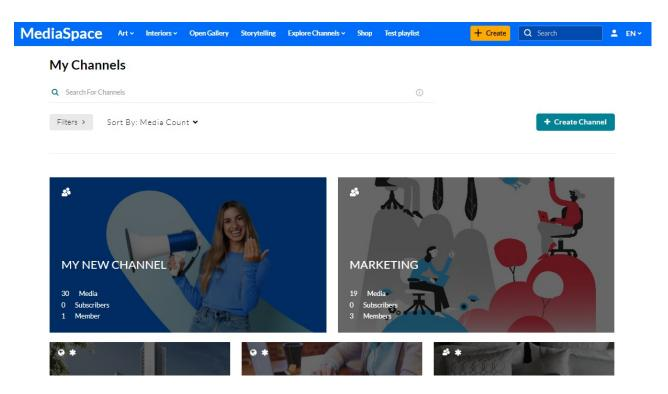




If you don't have this option in your user menu, ask your administrator to give you access to it.

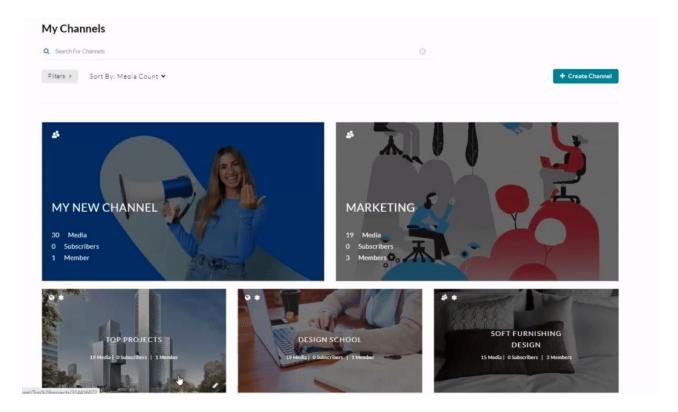
The **My Channels** page displays.





Search

You can search for a particular channel by typing a keyword into the search field and then pressing enter on your keyboard.



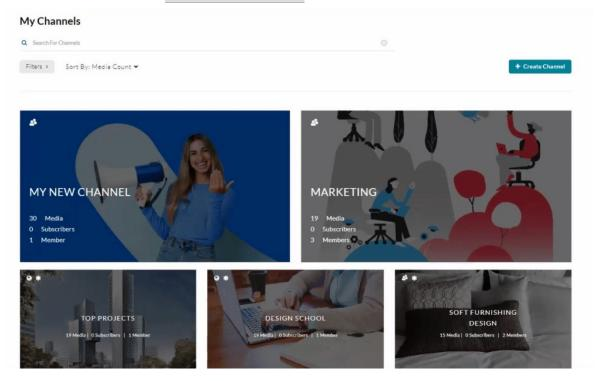
You can also use the **Filter** function to filter channels by the following options:

• **Topic** - Topics are pre-defined by your administrator in the channeltopics module



and Custom data in KMC.

- Channel Membership You can filter using these options:
 - o Manager channels I am a manager of
 - Member channels I am a member of
 - Subscriber channels I am a subscriber of
 - o Shared Repositories shared repositories I am a member of



You can also sort your channels using the **Sort By** function. You can choose one of the following:

- Relevance
- Creation Date
- Alphabetically A to Z
- Alphabetically Z to A
- Members & Subscribers
- Media Count



