

# Channel/Media Gallery Playlist Feature Description

Last Modified on 02/01/2022 11:45 am IST

The Channel Playlist feature allows Channel/Media Gallery Managers to curate, organize, and improve displayed featured content in their channels.

## For the Channel/Media Gallery Manager

The Channel/Media Gallery manager can create, edit, modify the order of playlists, and grab embed codes for channel playlists using the Playlists tab.

See [Create and Add Media to a Playlist](https://knowledge.kaltura.com/help/create-and-add-media-to-a-playlist) (<https://knowledge.kaltura.com/help/create-and-add-media-to-a-playlist>) and [Manage Playlists](https://knowledge.kaltura.com/help/manage-playlists) (<https://knowledge.kaltura.com/help/manage-playlists>).


## For the Viewer

A dedicated tab displays all the available playlists in the Channel/Media Gallery. The default tab name is 'Home' and is configurable by your Administrator. Playlists serve different purposes in different contexts, e.g. "Lesson Plan", "Campaign Highlights", "Leaderboard" etc. Following is an example of a channel called "Achieve Your Goals" that contains several playlists.

### Achieve Your Goals

End-User and Administrator facing videos ranging from installation to user guides of the various Kaltura products and solutions

Event
Live
Video
Goals
Life

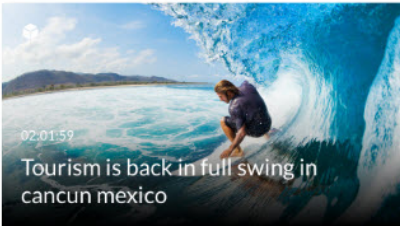


Open | 12 Media | 2 Members | 56 Subscribers | Managers | Appears In

Subscribe
Start Meeting


Home 9 Media

IDO PLAYLIST



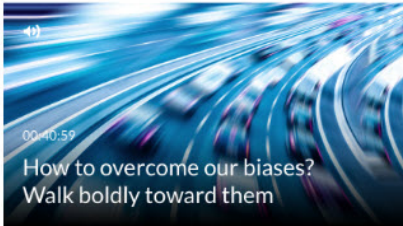
02:01:59

Tourism is back in full swing in cancan mexico



01:34:51


Maui Hotel or Maui Condo





00:40:59

How to overcome our biases? Walk boldly toward them

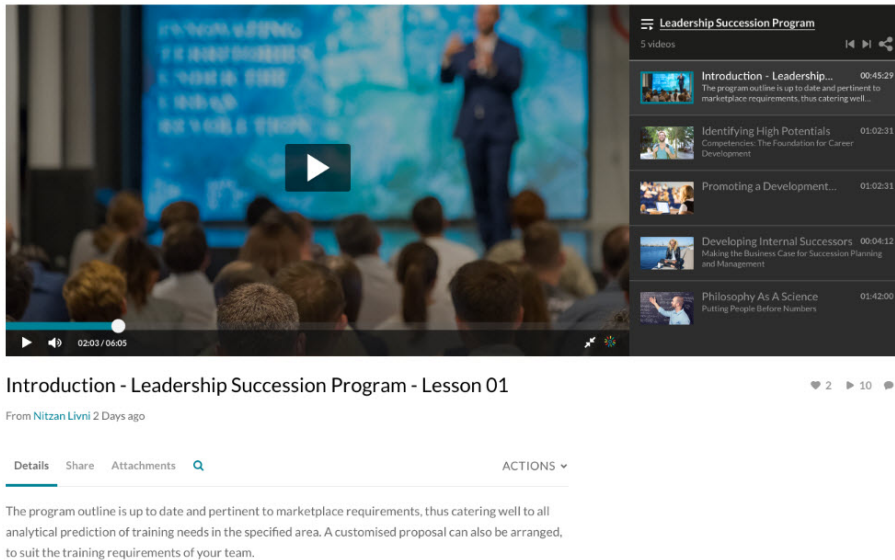
MOTIVATE YOURSELF







- Clicking on one of the Channel Playlist names or thumbnails opens the Playlist Playback page.



**Introduction - Leadership Succession Program - Lesson 01**

From Nitzan Livni 2 Days ago

Details Share Attachments ACTIONS

The program outline is up to date and pertinent to marketplace requirements, thus catering well to all analytical prediction of training needs in the specified area. A customised proposal can also be arranged, to suit the training requirements of your team.

The Playlist Playback page allows users to watch media in the playlist one by one. For more information, see [Accessing Playlists \(https://knowledge.kaltura.com/help/playlist-playback-page\)](https://knowledge.kaltura.com/help/playlist-playback-page).

## For the Application Admin

KMS/KAF admins can enable the Channel Playlists feature in the channelPlaylists module. You can also determine the name of the tab that appears in the Channel/Media Gallery in this module. The default name is 'Home'.

After the *channelPlaylists* module is configured, a new tab displays all the available playlists in the Channel/Media Gallery.

**Channelplaylists** See

---

**Module Info**

**Notice** Please make sure to disable and then enable again the **embedPlayer** module in order to enable a new V2 player configuration and allow the playlist embed to function properly.

enabled  Enable the Channelplaylists module.

channelPlaylistsTabName  The title of the tab which will be added to the channel (media gallery) and will be presented first.

entries Source ☒ Media Gallery Add media to the playlist from the channel gallery itself, from My Media or from all entitled areas in the site. Note that media from My Media and from All Site will be automatically published to the channel gallery if chosen.